Type A1

38 sq m | 409 sq ft inclusive of 3 sqm ac ledge

Tower 16 UNIT #03-01 TO #29-01

Tower 18 UNIT #03-11 TO #29-11 #03-13 TO #29-13

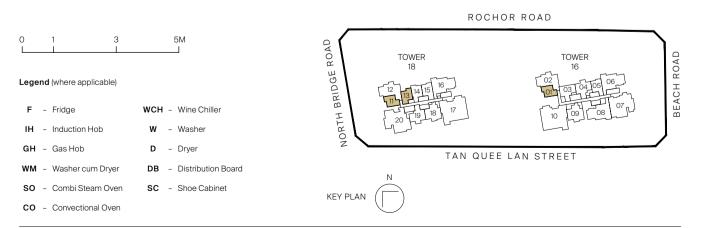
Type A1-R

38 sq m | 409 sq ft Inclusive of 3 sqm ac ledge

Tower 16 ^{UNIT} #30-01

Tower 18 UNIT #30-11 #30-13



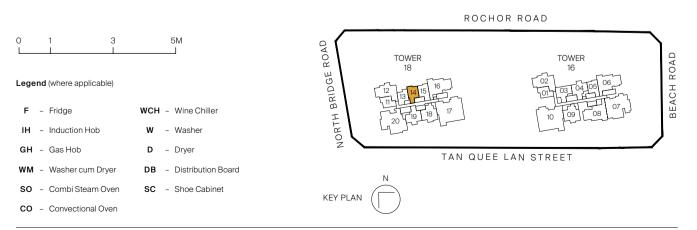


Type A2-G

44 sq m | 474 sq ft INCLUSIVE OF 5 SQM PES & 3 SQM AC LEDGE

Tower 18 ^{UNIT} #03-14





Type A2

44 sq m | 474 sq ft Inclusive of 5 sqm balcony & 3 sqm ac ledge

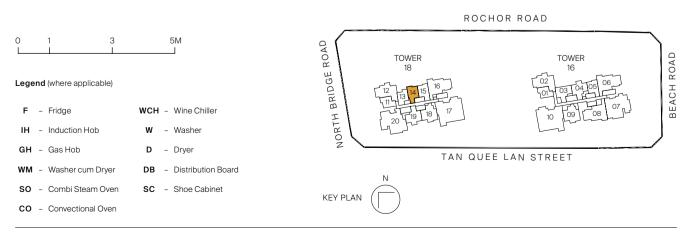
Tower 18 илит #04-14 to #29-14

Type A2-R

44 sq m | 474 sq ft inclusive of 5 sqm balcony & 3 sqm ac ledge

Tower 18 ^{UNIT} #30-14



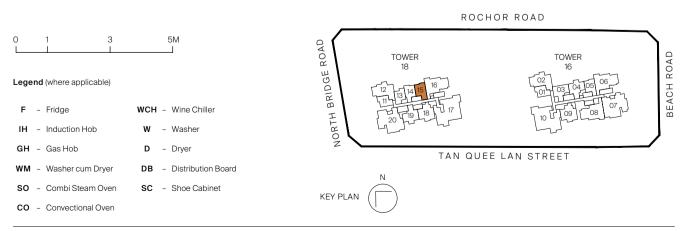


Type A3-G

44 sq m | 474 sq ft Inclusive of 5 sqm pes & 3 sqm ac ledge

Tower 18 иміт #03-15





Туре АЗ

44 sq m | 474 sq ft Inclusive of 5 sqm balcony & 3 sqm ac ledge

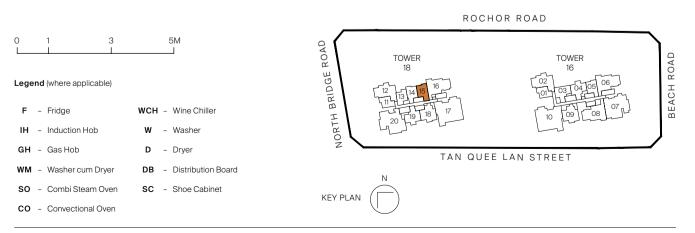
Tower 18 илт #04-15 to #29-15

Type A3-R

44 sq m | 474 sq ft inclusive of 5 sqm balcony & 3 sqm ac ledge

Tower 18 UNIT #30-15



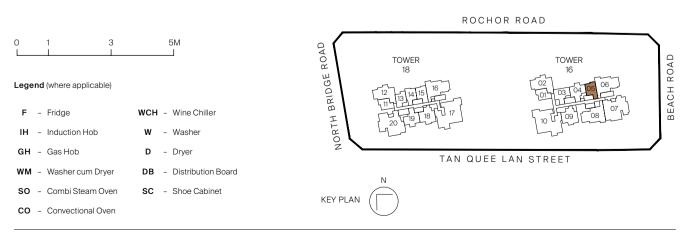


Type A4-G

44 sq m | 474 sq ft Inclusive of 5 sqm pes & 3 sqm ac ledge

Tower 16 ^{UNIT} #03-05





Type A4

44 sq m | 474 sq ft Inclusive of 5 sqm balcony & 3 sqm ac ledge

Tower 16 UNIT #04-05 to #29-05

Type A4-R

44 sq m | 474 sq ft inclusive of 5 sqm balcony & 3 sqm ac ledge

Tower 16 UNIT #30-05

